



#### "High Accuracy" Orientation and Body-fixed Frames for the Moon and Earth

**April 2023** 




#### **Topics**

- Introduction
- Earth binary PCKs
- Lunar binary PCKs
- Lunar Frames Kernel
  - Frame specifications
  - Frame alias names
- Binary PCK file format
- Using Binary PCKs
  - Precedence rules
  - Utilities
- Backup
  - Earth and Moon frame association kernels




- Having read about "standard" PCKs and FKs in other tutorials you may want to learn about several "special" PCKs and FKs dealing with the Earth and the Moon.
- While it is ultimately up to you, in most cases you should use the PCK and FK kernels described here when working with the Earth or the Moon.
  - If you need only "low accuracy" Earth or Moon orientation information, for instance for a visualization tool, then the standard text-style PCK data may be used.




- NAIF provides "high accuracy" orientation data for the Earth and the Moon in binary PCKs.
  - For the Earth, three versions are made:
    - » High accuracy, frequently updated file
      - Contains high accuracy historical data and fairly accurate, short-term predict data
    - » High accuracy, infrequently updated historical file
    - » Lower accuracy long term predict file
  - For the Moon, a single, long-term file is made upon release of an official new JPL "Developmental Ephemeris" (DE).
    - » Contains accurate historical and predictive lunar orientation data

#### • To use these kernels:


- Select binary PCK(s) having properties and time coverage that meet your needs
  - » Unlike text PCKs, the time span covered by binary PCKs is limited
- Load the PCK(s) using FURNSH
- For the Moon, also load the lunar FK
- Reference the Earth body-fixed frame using the name 'ITRF93'
  - » CAUTION: 'IAU\_EARTH' cannot be used to reference high-accuracy Earth orientation data
- Reference a lunar body-fixed frame using one of these names:
  - » 'MOON\_ME' (Moon Mean Earth/Rotation axis frame)
  - » 'MOON\_PA' (Moon Principal Axes frame)
  - » CAUTION: 'IAU\_MOON' cannot be used to reference high-accuracy lunar orientation data



#### **Earth Binary PCKs**



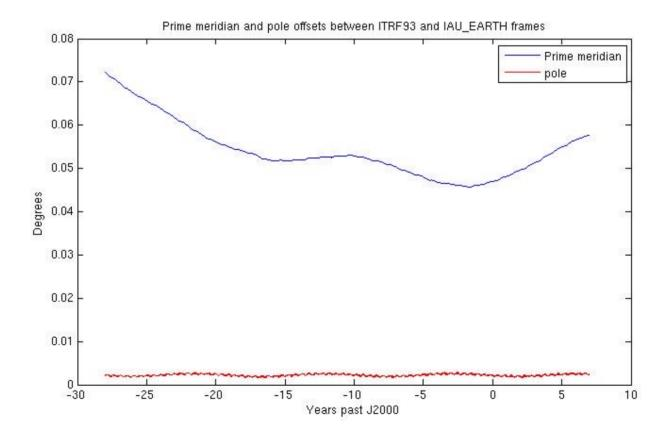
- The ITRF93 high accuracy Earth rotation model takes into account:
  - Precession: 1976 IAU model due to Lieske.
  - Nutation: 1980 IAU model, with IERS corrections due to Herring et al.
  - True sidereal time using accurate values of TAI-UT1
  - Polar motion
- It is more accurate than the IAU rotation models found in text PCKs.
  - See the plot on the next slide comparing orientation of the ITRF93 frame to that of the IAU\_EARTH frame.
    - » IAU\_EARTH frame orientation error is ~0.06 degrees (~1 milliradian), or ~6km on a great circle!
- The highest accuracy is obtainable only for past epochs.
  - Unpredictable variations of UT1-TAI and polar motion limits the accuracy of predicted earth orientation. See plot on page 8.



#### IAU\_EARTH vs ITRF93 Comparison Plot

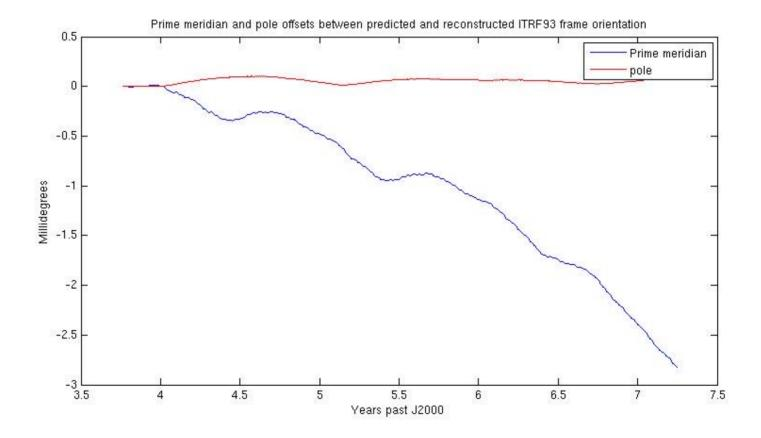
**Navigation and Ancillary Information Facility** 


Difference between the 'IAU\_EARTH' frame and the 'ITRF93' frame






#### Difference between predicted and reconstructed orientation of ITRF93 frame





- Binary Earth PCKs represent the orientation of an Earth ITRFxx body-fixed reference frame relative to the ICRF.
  - ITRF frames are defined by the International Earth Rotation Service (IERS).
  - Currently only the ITRF93 frame is supported within SPICE.
    - » An update to a more modern version is planned.
  - Source data come from a JPL Earth Orientation Parameters (EOP) file.


- ICRF = International Celestial Reference Frame, often referred to in SPICE as the "J2000" frame, and also often referred to as the EME 2000 frame. This is an inertial frame.
- ITRF = International Terrestrial Reference Frame



- Three versions of the high accuracy binary Earth PCK are produced
  - "The latest," using each new release by JPL of a reconstructed EOP file
    - » Covers well into the past and approximately two months into the future beyond the production date
    - » Accuracy of the future data degrades rapidly past the production date
    - » Produced several times per week using an automated script
  - Long term predict, for uses beyond two months from the production date, and where the highest accuracy is not required
    - » Produced infrequently
    - » Covers several years into the past and approximately 75 years into the future
    - » Accuracy at epochs in the future is low compared to that for past epochs, but any of it is far better than what is obtained from the IAU rotation model for the Earth ('IAU\_EARTH') provided in any text PCK
  - History file, containing only high accuracy historical data
- All are in the pck directory under generic\_kernels on the NAIF server: <u>https://naif.jpl.nasa.gov/pub/naif/generic\_kernels/pck/</u>
  - Read the "aareadme" file to see the file naming schema and more details




- High accuracy determination of surface locations relative to an inertial frame involves motions in addition to Earth rotation, including:
  - tectonic plate motion
  - tidal effects
  - relativistic effects
- From the list of effects above...
  - Tectonic plate motion is accounted for in NAIF's DSN and some non-DSN station SPK files.
    - » This helps ONLY station locations, not other surface objects.
  - The other two non-rotational effects affecting surface locations are not accounted for by any PCK, or by any other SPICE component. But the magnitude of these is under one meter.




- To use high accuracy Earth orientation data
  - Load one or more binary Earth PCKs
    - » If a long-term predict is used, load that kernel \*before\* loading any kernel containing reconstructed data so that the reconstructed data have precedence during the overlap period.
  - If your application uses any of the old, pre-N0062 APIs that make use of the <u>default</u> Earth body-fixed frame (see backup slides), load an Earth frame association kernel making ITRFxx the default Earth body-fixed frame.
    - » But best to switch to use the "new" APIs that require you to specify which frame to use.
      - The new APIs are: ILUMIN, ILLUMF, ILLUMG, SINCPT, SUBPNT, SUBSLR
- If you're using SPICE to access Earth size and shape information, you'll also need to load a text PCK file containing these data.

- Typically use the latest generic text PCK: pck000xx.tpc



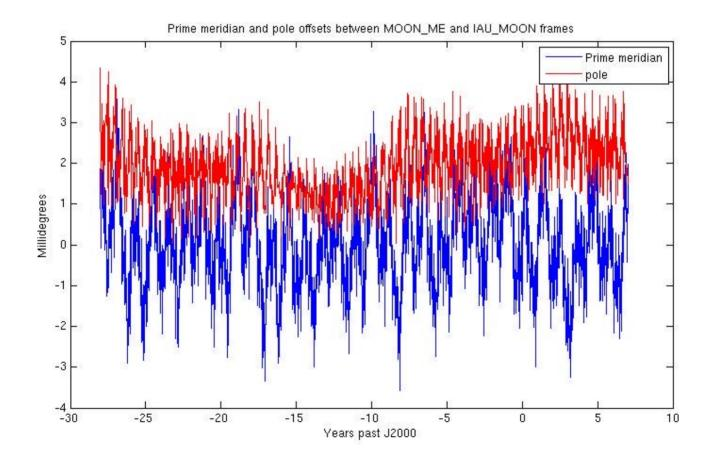
### **Lunar Binary PCKs**




- The high accuracy lunar rotation models available in binary PCKs are more accurate than the IAU rotation model found in a text PCK ('IAU\_MOON').
  - For the time period of 2000-2020 the difference is approximately:
    - » Worst case: ~0.0051 degrees, or ~155m on a great circle
    - » Average: ~0.0024 degrees, or ~73m on a great circle
  - The error is due to truncation of the libration series in the IAU model
  - See the plot in the following chart comparing the IAU lunar rotation model to the integrated DE-421 model.



#### Difference between the IAU\_Moon frame and the Moon\_ME frame (equivalent to the Moon\_ME\_DE421 frame)






- Data for lunar orientation come from JPL's DE/LExxx planet/lunar ephemeris files.
  - Binary lunar PCKs represent the orientation of the Moon's "principal axis" reference frame-referred to as MOON\_PA\_Dexxx-relative to the ICRF\*.

ICRF = International Celestial Reference Frame, often referred to in SPICE as the "J2000" frame, and also often referred to as the EME 2000 frame. This is an inertial frame.

JPL-produced planet/lunar ephemeris files are sometimes referred to as "DE/LExxx" but more often are referred to as simply "DExxx."




### **Lunar Rotation Model Effects-1**

Navigation and Ancillary Information Facility


- The high accuracy lunar orientation model obtained from the DE440 lunar ephemeris represents the result of a simultaneous numerical integration of lunar rotation and orbit, and of orbits of the planets.
  - The DE440 integration model includes\*:
    - » Relativistic equations of motion for Moon and planets.
    - » Rotating Sun's relativistic Lense-Thirring effect.
    - » Solar radiation pressure on lunar orbit.
    - » The gravity field of the Earth has zonal coefficients  $J_2$  through  $J_5$ . The coefficient  $J_2$  is a quadratic function of time.
    - » Degree-2 tides on Earth depend on zonal, diurnal, and semidiurnal Love numbers with phase shifts for tidal dissipation. The diurnal and semidiurnal phase shifts depend on tidal period.
    - » The degree-2 through degree-6 gravity field of the Moon comes from GRAIL.
    - » The Moon has a solid lunar mantle and a fluid core.
    - » Torques on the Moon are from the Earth, Sun, and planets Mercury through Saturn.
    - » Dissipation in the Moon depends on one tidal phase shift and one core/mantle interface parameter. The tidal Love number comes from GRAIL.
    - » Torques on Moon from Earth  $J_2$  interacting with lunar degree-2 figure.
    - » Torque from an oblate lunar core/mantle interface.

\*Description provided by Dr. Ryan S. Park (JPL)




### **Lunar Rotation Model Effects-2**


- The high accuracy lunar orientation model obtained from the DE440 lunar ephemeris represents the result of a simultaneous numerical integration of lunar rotation and orbit, and of orbits of the planets.
  - Parameters fit to lunar laser data for DE440 include\*:
    - » Initial conditions for the lunar orbit and orientation.
    - » GM of Earth+Moon, which adjusts the mean lunar distance.
    - » Lunar moment of inertia differences (C–A)/B and (B–A)/C.
    - » Dissipation parameters for tides on Earth and Moon plus lunar core/mantle interface.
    - » Locations of five laser retroreflector sites.
    - » Thermal expansion and contraction of retroreflectors.
  - The best lunar range data of recent years have uncertainties < 1 cm. Our weighted rms residual is 9 mm.



#### **Lunar Frames Kernel**




- A lunar frames kernel is available from NAIF. It has four functions.
  - 1. Make two lunar frames–Principal Axes (PA) and Mean Earth/rotation axis (ME)–known to the SPICE system.
    - » Within SPICE their names are MOON\_PA\_DExxx and MOON\_ME\_DExxx
    - » These frames are unique to a particular JPL-produced planetary and lunar ephemeris (e.g. DE421).
    - » Special case for DE440: ME frame is MOON\_ME\_DE440\_ME421, which is closely aligned with MOON\_ME\_DE421.
  - 2. Connect the MOON\_PA\_DExxx frame name to the high accuracy lunar orientation PCK data that implement the PA orientation.
  - 3. Provide specifications for implementing the rotation between the PA frame and the ME frame.
    - » Makes the MOON\_ME\_Dexxx\* frame available to SPICE.
  - 4. Provide generic frame names, aliased to the MOON\_PA\_DExxx and MOON\_ME\_Dexxx\* frame names.
    - » The generic frame names are simply MOON\_PA and MOON\_ME.
    - » The generic names need not be changed in your programs when the MOON\_PA\_DExxx and MOON\_ME\_Dexxx\* names change due to use of new defining data.
      - » The DE-specific frames to which these aliases "point" will be updated by NAIF whenever a new binary lunar orientation PCK is produced. NAIF will release a new lunar FK at that time.



- To use high accuracy Moon orientation data
  - Load the current binary lunar PCK
  - Load the current lunar FK
  - If your application uses any of the old, pre-N0062 APIs that make use of the <u>default</u> lunar body-fixed frame (see Backup), load a Moon frame association kernel making either MOON\_ME or MOON\_PA the default lunar body-fixed frame.
    - » But best to switch to use the "new" APIs that require you to specify which frame to use.
      - The new APIs are ILLUMF, ILLUMG, ILUMIN, SINCPT, SUBPNT, SUBSLR
- If you're using SPICE to access Moon size and shape information, you'll also need to load a text PCK file containing these data.

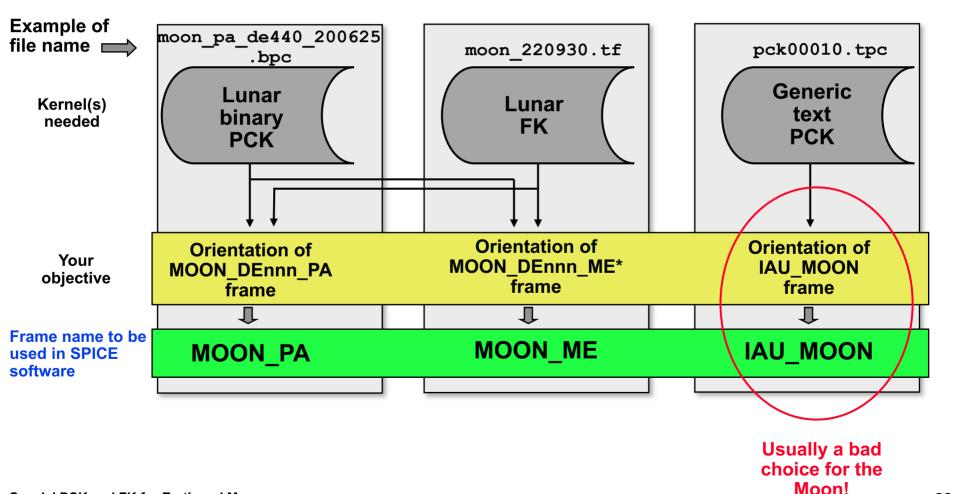
Typically use the latest generic text PCK, such as pck00010.tpc




#### Lunar PCK/FK Summary


**Navigation and Ancillary Information Facility** 

## Which kernels are needed to access each of the three lunar body-fixed reference frames providing lunar orientation?





### **Binary PCK File Format**




### **Binary PCK File Format**


**Navigation and Ancillary Information Facility** 

- SPICE <u>binary</u> PCK files are used to accommodate high accuracy rotation models.
  - Just as for SPKs and CKs, the data are held in SPICE Double Precision Array files (DAF)
  - Multiple types are supported
    - » Type 2: Chebyshev polynomials are used to represent Euler angles giving orientation as a function of time. Rates are obtained by differentiating polynomials. Coverage intervals have fixed length.
      - Used for the Earth and the Moon
    - » Type 3: Separate sets of Chebyshev polynomials are used to represent Euler angles and their rates. Coverage intervals have variable length.
      - Used only for Eros
    - » Type 20: Chebyshev polynomials representing Euler angle rates
      - Provided to accurately represent "EPM" orientation data produced by the Russian Institute of Applied Astronomy (Ephemeris of the Planets and Moon)
  - Binary PCKs include a "comment area" for storing descriptive metadata
    - » Access the comment area using the Toolkit's commt utility program
  - Binary PCKs support high-speed direct access
    - » Chebyshev polynomials are fit to source Euler angles; these evaluate very quickly

Special PCK and FK for Earth and Moon




## **Using Binary PCKs**




#### Precedence Rules for Text and Binary PCKs

- If two (or more) <u>binary</u> PCKs with functionally equivalent data are loaded, a later loaded file takes precedence.
- Loading one <u>text</u> PCK that supersedes another can lead to errors if data from the "old" PCK remain in the kernel pool.
  - It's essential to unload the old text PCK before loading the new one.
    - » Use UNLOAD or KCLEAR to unload the old text PCK.
  - This problem doesn't apply to binary PCKs.
- If both a binary and a text PCK provide orientation for the same frame, data available from the <u>binary</u> PCK <u>always</u> take precedence over data available from the <u>text</u> PCK.
  - This is independent of file loading order
  - Note: the binary PCKs discussed in this tutorial define Earth-fixed and Moon-fixed frames different from those defined by a text PCK (e.g. pck00010.tpc), so there will be no conflict.




### **Tools for use with Binary PCKs**

- Use the *commnt* utility to access a binary PCK comment area
  - Read, extract or insert metadata
- Use the *brief* or *spacit* utility to summarize a binary PCK
  - brief is easier to use; spacit provides more information
- Non-native binary PCKs can be read without first being converted to the native binary form
  - Converting a non-native binary PCK to native form will also speed up data access somewhat. Use toxfr/tobin or bingo.
    - » *toxfr* and *tobin* are available in each Toolkit; bingo is available only from the NAIF website



#### Backup

# Association Frames Kernels for the Earth and the Moon




#### **Association FKs: Introduction**

**Navigation and Ancillary Information Facility** 

 In most SPICE modules that deal with one or more reference frames the name(s) of that/those frame(s) must be provided as input argument(s), for example:

- Many years ago the SPICE developers assumed there would be only one body-fixed reference frame associated with each natural body during a program run.
  - Thus a specific body-fixed frame name would rarely be needed as an input to modules dealing with body-fixed frames
  - Instead, SPICE could use the body-fixed frame associated with a given body simply by knowing the body name or ID
    - » For most bodies SPICE associates the body with a body-fixed frame named IAU\_<body name> (example: IAU\_MOON)
    - » This is known as the <u>default</u> body-fixed frame
- This was a bad assumption... at least for the Earth and the Moon!
  - Multiple body-fixed frames exist for the Earth and the Moon
  - The <u>default</u> body-fixed frames for the Earth and the Moon, for which the defining data are provided in a generic text PCK (taken from an IAU report), are inaccurate (for the Moon) and very inaccurate (for the Earth) representations of the actual orientations of these bodies

CALL SPKEZR (target, time, frame, observer, correction, state, lighttime)




#### **Better Choice for the Default**

**Navigation and Ancillary Information Facility** 

 For the Earth and the Moon there are other choices for body-fixed frame that are almost certainly better than the default body-fixed frame conjured up by SPICE


<u>Body</u>	SPICE Default Body-fixed Frame	Better choice
Earth	IAU_Earth	ITRF93 ITRFxx (in the future)
Moon	IAU_Moon	Moon_PA or Moon_ME



- The SPICE modules that make use of the default body-fixed reference frame are these
  Old: still available, but better to use those noted below
  - LSPCN, ET2LST, ILLUM, SRFXPT, SUBPT, SUBSOL (and their C, Icy and Mice equivalents)
  - Your code might overtly call one of these, or it could call one indirectly through use of a parameterized dynamic frame
- NAIF rules regarding stability of our software offerings prevent us from changing the designs of those modules
  - So we have provided you means to change the <u>default</u> body-fixed frame associated with any solar system body of interest to you. See the next several pages.
- However, starting with the version N62 Toolkits, a new set of modules is available for those calculations where precision body orientation is important.
  - These modules require the user to name the desired body-fixed frame, rather than using a default body-fixed frame
  - The new modules are these:

New: safer to use, and offer improved accuracy in some cases

» ILUMIN, ILLUMF, ILLUMG, SINCPT, SUBPNT, SUBSLR




#### Changing the Default Body-Fixed Frame Name in the Older APIs

- All bodies for which a body-fixed frame is defined by the IAU, and where the defining data are found in a SPICE text PCK file, have an associated <u>default</u> body-fixed frame name within SPICE:
  - The name pattern is: IAU\_<body name>
  - Examples: IAU\_MARS, IAU\_MOON, IAU\_EARTH
- A different default body-fixed frame name can be assigned within a program by placing the following assignment in any text kernel that is loaded into the program:

```
OBJECT_<body name>_FRAME = '<new default frame name>'
```

- Example: OBJECT\_MOON\_FRAME = 'MOON\_ME'
- NAIF offers three "association FKs" to accomplish this.
  - See next page.




# Using Association FKs to Change the Default Frame in the Older APIs

- For the Earth and the Moon, changing the default body-fixed frame name as described on the previous page can be accomplished by loading the appropriate "association" frame kernel provided by NAIF. The association kernels available are shown below
  - For the Earth:

```
» earth_assoc_itrf93.tf
```

- For the Moon: (pick one or the other-not both)
  - » moon\_assoc\_me.tf
  - » moon\_assoc\_pa.tf
- These kernels are available on the NAIF server
  - For the Earth:
    - » https://naif.jpl.nasa.gov/pub/naif/generic\_kernels/fk/planets/
  - For the Moon:
    - » https://naif.jpl.nasa.gov/pub/naif/generic\_kernels/fk/satellites/



Which additional kernel is needed to use the indicated frame in those (older) SPICE APIs\* that use a default (assumed) frame? Pick one or the other.

